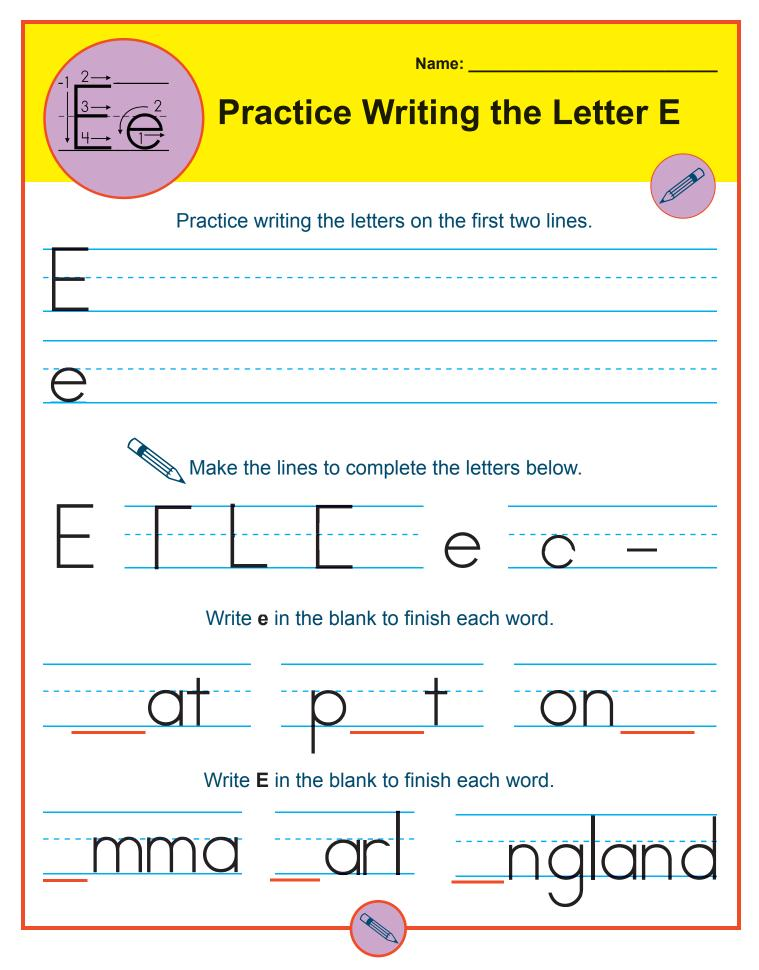


Name:
Practice writing the letters on the first two lines.
B
D
Make the lines to complete the letters below.
В Pbbb
Write <b>b</b> in the blank to finish each word.
at weoy
Write <b>B</b> in the blank to finish each word.
ethobi

Name: Practice Writing the Letter C
Practice writing the letters on the first two lines.
С
Make the lines to complete the letters below.
Write <b>c</b> in the blank to finish each word.
at aar
Write <b>C</b> in the blank to finish each word.
anada hris indy

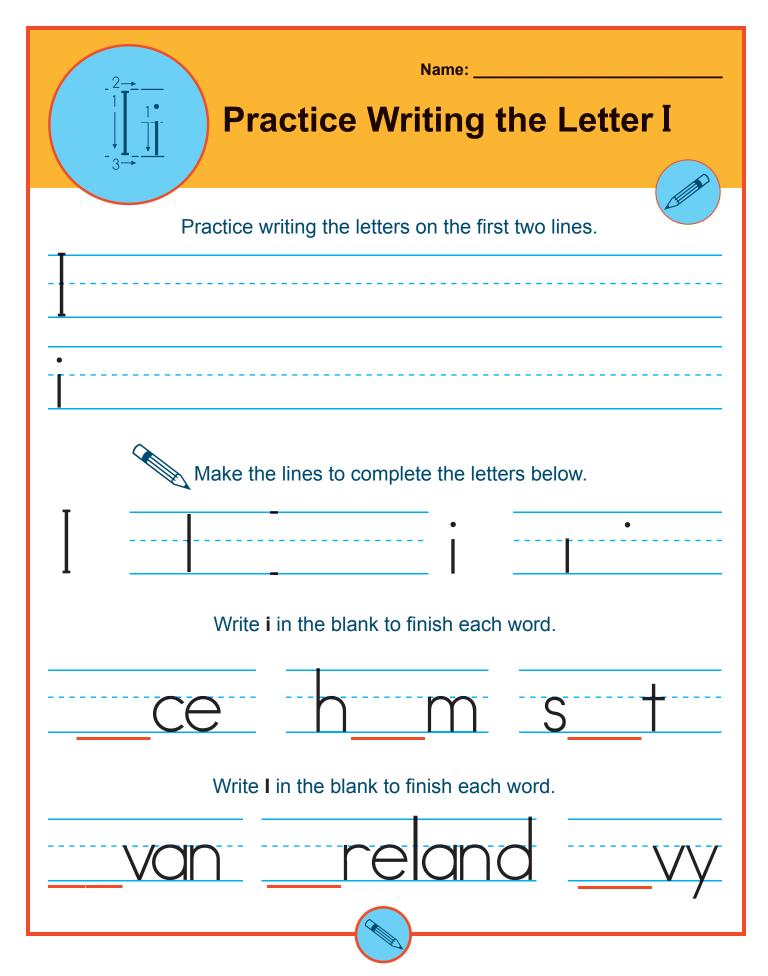
Name: Practice Writing the Letter D Name:
Practice writing the letters on the first two lines.
$\mathbb{D}$
0
Make the lines to complete the letters below.
DDC
Write <b>d</b> in the blank to finish each word.
<u>    og</u> ba <u>    ig</u>
Write <b>D</b> in the blank to finish each word.
<u>avid</u> <u>ad</u> <u>ebby</u>



Name:
Practice writing the letters on the first two lines.
Make the lines to complete the letters below.
Write <b>f</b> in the blank to finish each word.
<u>un lea</u> <u>f</u> x
Write <b>F</b> in the blank to finish each word.
ayrancerank

Name: Practice Writing the Letter G
Practice writing the letters on the first two lines.
G
Make the lines to complete the letters below.
G C z g c j
Write <b>g</b> in the blank to finish each word.
<u>um a e e</u>
Write <b>G</b> in the blank to finish each word.
ailermanylen

Name:
Practice writing the letters on the first two lines.
Make the lines to complete the letters below.
$H$ $h$ $\gamma$
Write <b>h</b> in the blank to finish each word.
opatat
Write <b>H</b> in the blank to finish each word.
arryoustonelen



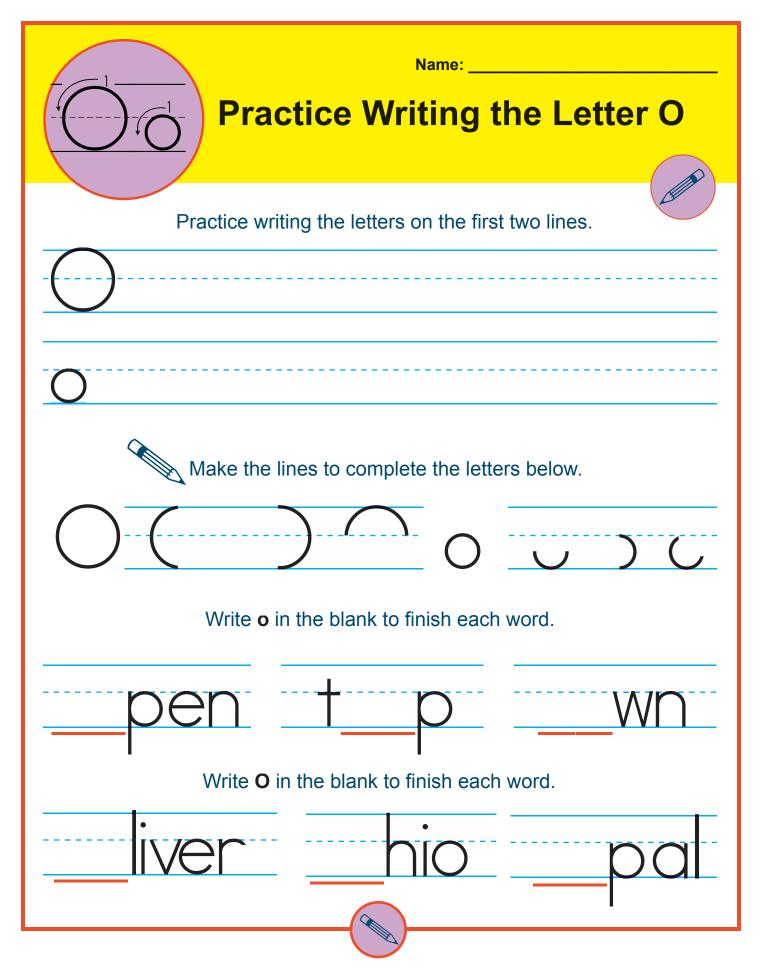
Name: Practice Writing the Letter J
Practice writing the letters on the first two lines.
J
Make the lines to complete the letters below.
Jjj
Write <b>j</b> in the blank to finish each word.
ob ar et
Write <b>J</b> in the blank to finish each word.
onnunei



Name: Practice Writing the Letter L
Practice writing the letters on the first two lines.
Make the lines to complete the letters below.
Write I in the blank to finish each word.
iptaiOW
Write L in the blank to finish each word.
indaincolnouis



Name: Practice Writing the Letter N Name:
Practice writing the letters on the first two lines.
n
Make the lines to complete the letters below.
NNN
Write <b>n</b> in the blank to finish each word.
ame so ew
Write <b>N</b> in the blank to finish each word.
eil evada ancy



Name: Practice Writing the Letter P
Practice writing the letters on the first two lines.
Make the lines to complete the letters below. PPPPPPPPPPPPPPPPPPPPPPPPPPPPPPPPPPPP
the p in the blank to finish each word.

Name:
Practice Writing the Letter Q
Practice writing the letters on the first two lines.
Make the lines to complete the letters below.
Write <b>q</b> in the blank to finish each word.
uick e ual uit
Write <b>Q</b> in the blank to finish each word.
<u>ueen</u> <u>uincy</u> uaker

Name:
Practice writing the letters on the first two lines.
R
Make the lines to complete the letters below.
R P P r r
Write <b>r</b> in the blank to finish each word.
ed doo ose
Write <b>R</b> in the blank to finish each word.
<u>obin</u> <u>ussia</u> ick

Name: <u> Practice Writing the Letter S</u>
Practice writing the letters on the first two lines.
S
S
Make the lines to complete the letters below. S S S S S S S S S S S S S S S S S S S
at lat ing
Write <b>S</b> in the blank to finish each word.
arah_cotlandam

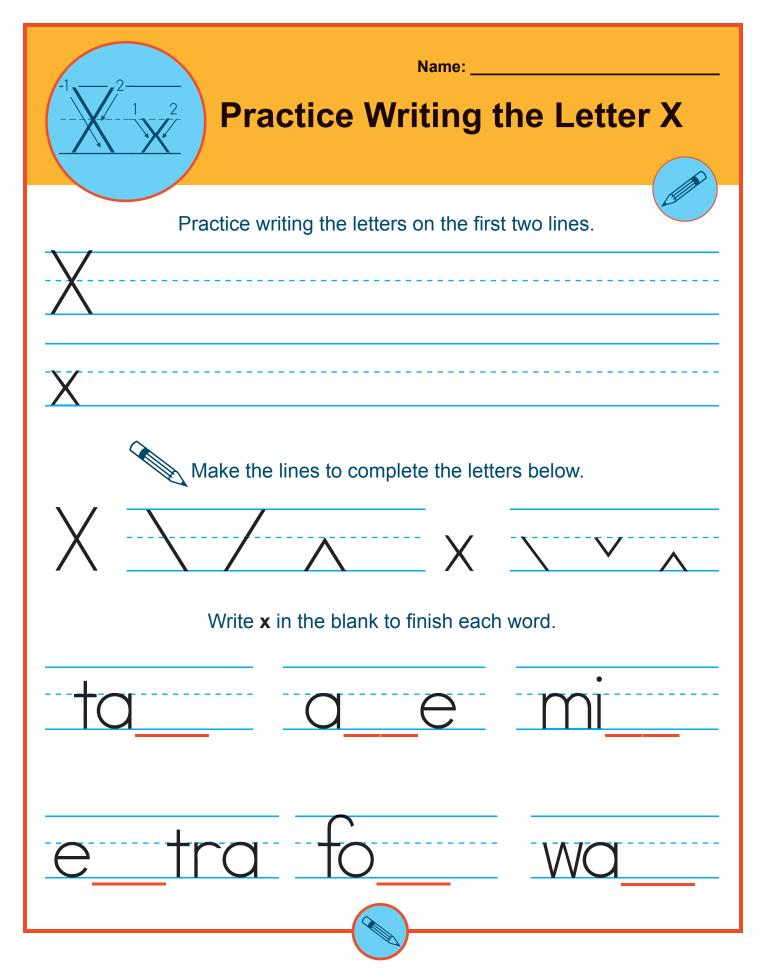
<sup>2</sup>
Practice writing the letters on the first two lines.
Make the lines to complete the letters below.
Write <b>t</b> in the blank to finish each word.
op s ay al
Write <b>T</b> in the blank to finish each word.
OMEXASracy

Name: Practice Writing the Letter U
Practice writing the letters on the first two lines.
Make the lines to complete the letters below.
Write u in the blank to finish each word.
Write U in the blank to finish each word.

Name:
Practice Writing the Letter V
Practice writing the letters on the first two lines.
V
Make the lines to complete the letters below.
Write <b>v</b> in the blank to finish each word.
<u>ote e en gi e</u>
Write <b>V</b> in the blank to finish each word.
ictorirginiaera
Write v in the blank to finish each word. Write V in the blank to finish each word. Write V in the blank to finish each word.

Name:
Practice Writing the Letter W
Practice writing the letters on the first two lines.
W
Make the lines to complete the letters below.
$ \begin{array}{c} \\ \\ \\ \\ \\ \\ \\ \\ \\ \\ \\ \\ \\ \\ \\ \\ \\ \\ \\$
VV $V $ $V $ $V $ $V$
Write <b>w</b> in the blank to finish each word.
<u>est</u> sa <u>ork</u>
illyomingendy

Copyright © 2013 K12reader.com. All Rights Reserved. Free for educational use at home or in classrooms.



Name:
Practice Writing the Letter Y
Practice writing the letters on the first two lines.
$\mathbf{\nabla}$
Y
Make the lines to complete the letters below.
Write <b>y</b> in the blank to finish each word.
et to ou
Write <b>Y</b> in the blank to finish each word.
ale ankee olanda

Name: Practice Writing the Letter Z
Practice writing the letters on the first two lines.
Z Make the lines to complete the letters below.
Write z in the blank to finish each word.
EDCA A Model of the blank to finish each word.
eus ack